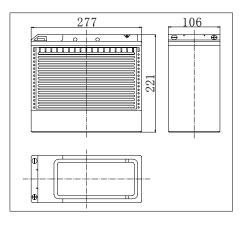
#### Dimensions

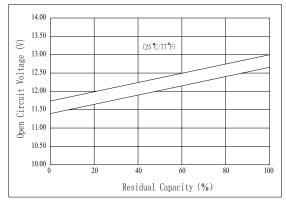


## Specifications

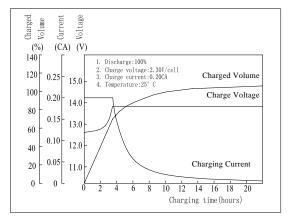
Specifications								
Nominal	Voltage	12 V						
Capacity(10	HR, 25℃)	50 Ah						
Dimension	Length	277mm (8.94inch)						
	Width	106mm (4.17inch)						
	Height	221mm (8.70inch)						
	Total Height	221mm (8.70inch)						
Approx.	Weight	17kg (37.5lbs)						
Internal re (Fully charg		Approx.6.2m Ω						
Capacity	40°℃	102%						
affected by temperature (10HR)	25℃	100%						
	0°C	85%						
	-15℃	65%						
Self-discharge (25℃)	3 month	Remaining Capacity: 91%						
	6 month	Remaining Capacity: 82%						
(25 0)	12 month	Remaining Capacity: 65%						
Nominal of temper		$25^{\circ}C \pm 3^{\circ}C(77^{\circ}F \pm 5^{\circ}F)$						
Operating temp	berature range	-15°C $\sim$ 50°C (5°F $\sim$ 122°F )						
Float charging	voltage(25°C)	13.50 to 13.80V						
Cyclic charging	voltage(25°C)	14.50 to 14.90V						
Maximum cha	rging current	15A						
Terminal	material	Copper						
Maximum disc	harge current	400A(5 sec.)						
▲ Absorbant glass mat technology:								

- Absorbent glass mat technology;
- Recognized by UL & CE;
- ♦ ABS container.

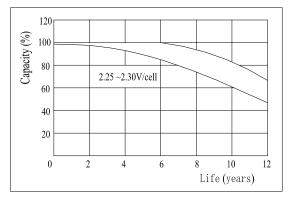
# The Relationship for Open Circuit Voltage and Residual Capacity (25°C)



## Charging Characteristics(25°C)



## Floating Life Characteristics (25°C)



Note: Floating life at  $20^{\circ}$ C designed for more than 12 years.

## Constant Current Discharge Characteristics (A, 25°C)

F.V/TIME	5min	10min	15min	30min	60min	3h	5h	10h	20h
9.60V	153	102	81.0	51.0	31.5	12.9	9.13	5.07	2.66
10.2V	145	96.7	77.7	49.0	30.2	12.8	9.00	5.03	2.64
10.8V	136	91.0	73.7	46.3	28.7	12.5	8.83	5.00	2.63

## Constant Power Discharge Characteristics (Watt, 25°C)

F.V/TIME	5min	10min	15min	30min	60min	3h	5h	10h	20h
9.60V	1604	1100	888	572	359	152	108	60.7	32.0
10.2V	1524	1045	852	549	345	150	106	60.0	31.7
10.8V	1432	982	810	521	327	147	104	60.0	31.5